Large Deviation Analysis of the CPD Detection Problem Based on Random Tensor Theory

Rémy Boyer

Université Paris-Sud / Laboratoire des Signaux et Systèmes

GDR ISIS

"Entropies, divergences et mesures informationnelles classiques et généralisées"

Context of this work

Collaborators

- Frank Nielsen (LIX)
- Philippe Loubaton (University of Marne La Vallée)
- Gia-Thuy Pham (L2S, post-doc)

Related publications

- Boyer, R., and Loubaton, P., "Large Deviation Analysis of the CPD Detection Problem Based on Random Tensor Theory", *Proc. of European Signal Processing Conference (EUSIPCO'17), invited article.*
- Boyer, R., and Nielsen F., "Information Geometry Metric for Random Signal Detection in Large Random Sensing Systems", *IEEE, Proc. of International Conference on Acoustics, Speech, and Signal Processing, (ICASSP'17).*

- The performance in terms of minimal Bayes' error probability for detection of a random tensor is a fundamental understudied difficult problem.
- The detection of the random entries of the core tensor is hard to study since an analytic expression of the error probability is not easily tractable.
- → Chernoff Upper Bound (CUB) and the error exponent in the doubly asymptotic regime, *i.e.*, tensor sizes and number of parameter of interest grows jointly in a control way.

Noisy rank-*R* CPD model with random amplitudes

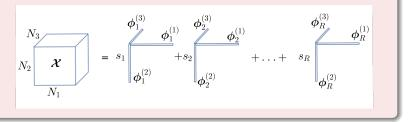
Assume that the multidimensional measurement tensor follows a noisy Q-order tensor of size $N_1 \times \ldots \times N_Q$ given by

$$\mathcal{Y} = \mathcal{X} + \mathcal{N}$$
 (1)

where $[\mathcal{N}]_{n_1,...,n_Q} \sim \mathcal{N}(0,\sigma^2)$, *i.i.d.*, and

Random rank-R CPD of order Q

$$\mathcal{X} = \sum_{r=1}^{R} s_r \underbrace{\left(\phi_r^{(1)} \circ \ldots \circ \phi_r^{(Q)}\right)}_{\mathcal{X}_r} \quad \text{with} \quad \left\{ \begin{array}{c} \operatorname{rank} \mathcal{X}_r = 1\\ s_r \sim \mathcal{N}(0, \sigma_s^2), i.i.d. \end{array} \right.$$
(2)



Rémy Boyer Large Deviation Analysis of the CPD Detection Problem...

Random structured linear system and vectorized tensor

The vectorization of ${\boldsymbol{\mathcal{Y}}}$ is given by

$$\mathbf{y}_{N} = \operatorname{vec} \boldsymbol{\mathcal{Y}} = \mathbf{x} + \mathbf{n}, \quad \text{with} \begin{cases} N = N_{1} \cdots N_{Q} \\ \mathbf{n} \sim \mathcal{N}(\mathbf{0}, \sigma^{2} \mathbf{I}), i.i.d. \end{cases}$$
(3)

where

Random rank-R CPD of order Q

$$\mathbf{x} = \operatorname{vec} \boldsymbol{\mathcal{X}} = \underbrace{\mathbf{\Phi}_{Q} \odot \ldots \odot \mathbf{\Phi}_{1}}_{\mathbf{\Phi} \quad (N \times R)} \underbrace{\begin{bmatrix} \mathbf{s}_{1} \\ \vdots \\ \mathbf{s}_{R} \end{bmatrix}}_{\mathbf{s} \sim \mathcal{N}(\mathbf{0}, \sigma_{e}^{2} \mathbf{I}_{N})}$$
(4)

with the q-th $N_q \times R$ factor matrix given by

$$\mathbf{\Phi}_q = [\phi_1^{(q)} \dots \phi_R^{(q)}] \tag{5}$$

where $N, R \rightarrow \infty$ with a finite aspect ratio $R/N \rightarrow c \in (0, 1)$.

Bayes' theory detection

• Equi-probable Gaussian distributed hypothesis detection test :

$$\begin{cases} \mathcal{H}_{0} & : \quad \mathbf{y}_{N} | \text{SNR} = \mathbf{0} \sim \mathcal{N} \left(\mathbf{0}, \mathbf{\Sigma}_{0} = \sigma^{2} \mathbf{I}_{N} \right), \\ \mathcal{H}_{1} & : \quad \mathbf{y}_{N} | \text{SNR} \neq \mathbf{0} \sim \mathcal{N} \left(\mathbf{0}, \mathbf{\Sigma}_{1} = \sigma^{2} \left(\text{SNR} \cdot \mathbf{\Phi} \mathbf{\Phi}^{T} + \mathbf{I}_{N} \right) \right). \end{cases}$$

• The error probability given \mathbf{y}_N for the above test is

$$\Pr(\operatorname{Error}|\mathbf{y}_N) = \begin{cases} \Pr(\mathcal{H}_0|\mathbf{y}_N) & \text{if} \quad \mathbf{y}_N \in \mathcal{X}_1, \\ \Pr(\mathcal{H}_1|\mathbf{y}_N) & \text{if} \quad \mathbf{y}_N \in \mathcal{X}_0 = \mathcal{X} \setminus \mathcal{X}_1 \end{cases}$$

where the data-set for the alternative hypothesis is

$$\mathcal{X}_1 = \left\{ \mathbf{y}_N : \underbrace{\Lambda(\mathbf{y}_N)}_{\text{log-LR test}} = \log \frac{p(\mathbf{y}_N | \mathcal{H}_1)}{p(\mathbf{y}_N | \mathcal{H}_0)} > 0 \right\}.$$

$$\mathcal{P}_{\mathsf{e}}^{(N)} = \frac{1}{2} \mathbb{E} \min \left\{ p(\mathbf{y}_N | \mathcal{H}_0), p(\mathbf{y}_N | \mathcal{H}_1) \right\} \leq \frac{\exp[-\mu_N(s^*)]}{2} \leq \frac{\exp[-\mu_N(s)]}{2}$$

where the best exponentially decay rate is obtained for $s^{\star} \in (0,1).$

Error Exponent (EE) for Gaussian hypothesis

Thanks to the Stein's lemma :

$$-\lim_{N\to\infty}\frac{\log P_e^{(N)}}{N} = \lim_{N\to\infty, R/N\to c}\frac{\mu_N(s^*)}{N} \stackrel{\text{def.}}{=} \mu(s^*)$$

with

$$\mu_{N}(s) = \frac{1-s}{2} \log \det \left(\text{SNR} \cdot \mathbf{\Phi} \mathbf{\Phi}^{T} + \mathbf{I} \right)$$

$$- \frac{1}{2} \log \det \left(\text{SNR} \cdot (1-s) \mathbf{\Phi} \mathbf{\Phi}^{T} + \mathbf{I} \right).$$
(6)
(7)

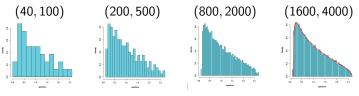
The Marcenko-Pastur framework

The Empirical Spectral Measure is $q_N(\lambda) = \frac{1}{N} \sum_{n=1}^N \delta(\lambda - \lambda_n(\mathbf{A}\mathbf{A}^T)).$

- if R is fixed and $N \to \infty$, then $q_N(\lambda)$ converges toward a non-random measure associated to the Dirac density.
- if R, N → ∞, with R/N → c ∈ (0, 1) then q_N(λ) converges (almost surely) toward a deterministic measure q_c(λ) whose density is the well-known Marcenko-Pastur law, *i.e.*,

$$f(\lambda; c) = \frac{\partial q_c(\lambda)}{\partial \lambda} = \frac{\sqrt{(\lambda - \lambda_-)(\lambda_+ - \lambda)}}{2\pi\lambda c} \mathbb{1}_{[\lambda_-, \lambda_+]}(\lambda)$$

where $\lambda_+ = (1 + \sqrt{c})^2$ and $\lambda_- = (1 - \sqrt{c})^2$.
With $c = 0.7$,



Is it realistic? YES

- In massive MIMO systems, the large number of sensor (N) allows to improve the resolvability performance, *i.e.*, to resolve more sources (R). Thus, the increase in N implies a larger R in a control way, *i.e.*, with an asymptotic finite ratio.
- In compressed sensing, an universal strategy to verify a concentration inequality is based on random projections, *i.e.*, the dictionary is composed by $\mathbf{\Phi} = \mathbf{S} \cdot \mathbf{B}$ with \mathbf{B} an orthonormal basis and a measurement matrix \mathbf{S} drawn from *i.i.d.* Gaussian entries of zero mean and variance 1/N. For $0 < \epsilon < 1$, the inequality concentration for dictionary $\mathbf{\Phi}$ is

$$\Pr\left(\left|||\mathbf{\Phi}\mathbf{s}||^{2}-||\mathbf{s}||^{2}\right| \geq \epsilon ||\mathbf{s}||^{2}\right) \leq \exp[-cN\epsilon^{2}]$$
(8)

where c is a given positive constant.

The state of art and our contribution

Knowing $f(\lambda; c)$, it is possible to derive a closed-form expression for

$$\frac{1}{N}\log\det\left(x\cdot\boldsymbol{\Phi}\boldsymbol{\Phi}^{T}+\mathbf{I}\right)\rightarrow\int\log(x\cdot\lambda+1)f(\lambda;c)d\lambda$$

We extend the standard result to our case of interest.

Extension to structured linear matrix

Let
$$\mathbf{\Phi} = \mathbf{\Phi}_Q \odot \ldots \odot \mathbf{\Phi}_1$$

$$\frac{1}{N}\log\det\left(x\cdot\boldsymbol{\Phi}\boldsymbol{\Phi}^{T}+\boldsymbol{\mathsf{I}}\right)\rightarrow\Psi_{c}(x)$$

where

$$\Psi_{c}(x) = \log\left(1 + \frac{2c}{u(x) + (1 - c)}\right) + c \cdot \log\left(1 + \frac{2}{u(x) - (1 - c)}\right)$$
(9)
$$-\frac{4c}{x(u(x)^{2} - (1 - c)^{2})} \text{ with } u(x) = \frac{1}{x} + \sqrt{(\frac{1}{x} + \lambda_{+})(\frac{1}{x} + \lambda_{-})}.$$
(10)

Analytical formula

In the asymptotic regime where N_1, \ldots, N_Q converge towards $+\infty$ at the same rate and where $R \to +\infty$ in such a way that $\frac{R}{N}$ converges towards a finite constant c > 0, it holds that

$$\frac{\mu_N(s)}{N} \xrightarrow{\text{a.s.}} \mu(s) = \frac{(1-s)}{2c} \Psi_c(\text{SNR}) - \frac{1}{2c} \Psi_c\left(\text{SNR} \cdot (1-s)\right). \quad (11)$$

Approximated analytical expressions for $c \ll 1$

The EE can be approximated according to

$$\mu(s) \stackrel{c \ll 1}{\approx} \frac{c}{2} \Big((1-s) \log(1 + \text{SNR}) - \log(1 + (1-s)\text{SNR}) \Big).$$
(12)

The stationary point s^{\star} is a global minimizer of $\mu(s)$ and is given by

$$s^{\star} \stackrel{c \ll 1}{\approx} 1 + \frac{1}{\text{SNR}} - \frac{1}{\log(1 + \text{SNR})}.$$
 (13)

We can identify the two following limit scenarios :

• At low SNR, $\mu(s^*)$, coincides with the EE associated with the BUB based on

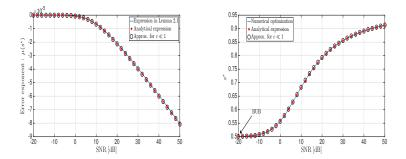
$$\mu\left(\frac{1}{2}\right) \stackrel{\text{SNR}\ll1}{\approx} = \frac{c}{2} \log \frac{\sqrt{1 + \text{SNR}}}{1 + \frac{\text{SNR}}{2}}.$$
 (14)

• At contrary for ${\rm SNR} \to \infty$, we have $s^\star \to 1$. So, the error exponent associated to BUB cannot be considered as optimal in this regime. Assuming that $\frac{\log {\rm SNR}}{{\rm SNR}} \to 0$, the EE is given by

$$\mu(s^{\star}) \overset{\text{SNR}\ll 1}{\approx} \frac{c}{2} \left(1 - \log \text{SNR} + \log \log(1 + \text{SNR})\right).$$
(15)

Numerical illustrations

In this simulation part, Q = 3 with $N_1 = N_2 = N_3 = 100$. The factors Φ_1, Φ_2 and Φ_3 are generated as a single *i.i.d.* Gaussian realization of rank R = 20. We can check $c = 2e - 5 \ll 1$.



Conclusion

- The derivation and the analyze of the asymptotic performance in terms of minimal Bayes' error probability for the detection of a random parameters is addressed in this work.
- The term "large" means that the number of available measurements, N, and the number of desired random parameters, R, grow jointly to infinity with an asymptotically constant ratio.
- The CUB and the error exponent are proposed in closed-form.
- In addition, it is provided analytical expressions of the optimal parameter s for which the CUB is a tight upper bound on the Bayes' error probability.
- A main conclusion of this work is that the BUB is the tightest bound at low SNRs. At contrary, this property is no longer true for higher SNRs.