

Relaxing the conditions for parameter estimation-based observers of nonlinear systems via signal injection

Bowen Yi, Roméo Ortega, Weidong Zhang

▶ To cite this version:

Bowen Yi, Roméo Ortega, Weidong Zhang. Relaxing the conditions for parameter estimation-based observers of nonlinear systems via signal injection. Systems and Control Letters, 2018, 111, pp.18-26. 10.1016/j.sysconle.2017.10.011 . hal-01816429

HAL Id: hal-01816429 https://centralesupelec.hal.science/hal-01816429

Submitted on 17 Jun2020

HAL is a multi-disciplinary open access archive for the deposit and dissemination of scientific research documents, whether they are published or not. The documents may come from teaching and research institutions in France or abroad, or from public or private research centers. L'archive ouverte pluridisciplinaire **HAL**, est destinée au dépôt et à la diffusion de documents scientifiques de niveau recherche, publiés ou non, émanant des établissements d'enseignement et de recherche français ou étrangers, des laboratoires publics ou privés.

Relaxing the Conditions for Parameter Estimation-Based Observers of Nonlinear Systems via Signal Injection

Bowen Yi^a, Romeo Ortega^b, Weidong Zhang^{a,c}

^aDepartment of Automation, Shanghai Jiao Tong University, Shanghai 200240, China ^bLaboratoire des Signaux et Systèmes, CNRS-CentraleSupélec, Plateau du Moulon, Gif-sur-Yvette 91192, France ^cSchool of Mechatronic Engineering and Automation, Shanghai University, Shanghai 200444, China

Abstract

Parameter estimation-based observers are a new kind of state reconstruction methods where the state observation task is translated into an *on-line parameter estimation* problem. A key step for its application is the transformation of the system dynamics into a particular cascade form, which involves the solution of a partial differential equation that, moreover, should satisfy some injective requirement. In this note we use a recently proposed technique of signal injection to generate new outputs and simplify these tasks. In this way, we make this observer applicable to a wider class of nonlinear systems—even with indistinguishable states. The application of the proposed approach is illustrated with the design of a novel sensorless controller for magnetic levitation systems.

Keywords: Signal Injection; Nonlinear Systems; Observer; Parameter Estimation.

1. Introduction

In the last three decades we have witnessed rapid progress of nonlinear observer theory in the control literature. Recent reviews may be found in [4, 5, 10]. The first systematic observer theory for nonlinear systems was developed in [18]. In this seminal work, a nonlinear state transformation to obtain a linear system up to an output injection was proposed. The approach has some extremely restrictive conditions, stymying its applicability for most physical systems. Since then various approaches to design observers for nonlinear systems have been pursued, *e.g.*, based on nonlinearity domination via high-gain [11, 8], on the generation of invariant manifolds [4, 14], on passivity and dissipativity theory [3] and on optimization theory [1]. Particular attention has been given to the Kazantzis-Kravaris-Luenberger (KKL) observer [15], which is the extension of Luenberger's cornerstone work [19] for linear time-invariant (LTI) systems to the nonlinear case. For autonomous systems, KKL observers have been systematically studied from both theoretical and numerical aspects [17, 2]. However, the existence of KKL observer and its design procedure for nonlinear systems with inputs are, to the best of our knowledge, still open problems.

In [22] a novel class of observers for nonlinear control systems, called parameter estimation-based observers (PEBOs), was proposed. The distinguishing feature of PEBOs is that it formulates the observer design problem as a parameter estimation problem. A key step for the application of PEBO is the transformation of the system dynamics into a particular cascaded form, a task that requires the solution of a partial differential equation (PDE). Moreover, this solution should define an injective map and an associated (consistent) parameter identification task has to be solved. In this note we propose to use the signal injection technique introduced in [6] to generate new "virtual outputs" that, included in the PEBO design, provide additional degrees of freedom to satisfy the three aforementioned

Email addresses: yibowen@ymail.com (Bowen Yi), ortega@lss.supelec.fr (Romeo Ortega), Corresponding author: wdzhang@sjtu.edu.cn (Weidong Zhang)

requirements. The inclusion of probing signals for observer and controller design is standard practice in many practical applications like sensorless control of electrical machines [13], vibration control [20] and active islanding detection schemes [12]. It is also routinely used in parameter identification and adaptive control to achieve the persistency of excitation condition required for parameter convergence and control robustification [25].

To apply the signal injection technique in the PEBO scenario it is necessary to extend the results of [6] in three directions.

- (i) Extend the theory for scalar systems to the case multi-input-multi-output (MIMO) systems.
- (ii) Refine the averaging analysis considering the use in the control of the estimated virtual output instead of the virtual output itself.
- (iii) Redesign the estimator of an alternative virtual output instead of the one obtained for the nominal system.

Another contribution of the paper is to propose a technique to solve the PDE using mappings pseudo inverses and Poincare's Lemma. This new procedure, which translates the problem of solution of the PDE into the solvability of a set of (nonlinear) algebraic equations and an, easily verifiable, integrability condition—both steps some free mappings—is more systematic and provides additional degrees of freedom to solve the problem.

The remaining of paper is organized as follows. In Section 2, a brief review of PEBO is given. The main idea and a motivating example are presented in Section 3. Sections 4 and 5 describe the use of signal injection in PEBO, while in Section 6 we discuss the new technique to solve the PDE. Examples that illustrate the main results of the paper as given in Section 7. Section 8 contains the conclusion and future work. To enhance readability the technically involved proofs are given in appendices.

Notations. $\mathbb{O} = \operatorname{col}(0, \ldots, 0)$. $\mathbb{1} = \operatorname{col}(1, \ldots, 1)$. A^{\dagger} denotes the generalized inverse of the matrix A. All the functions are supposed smooth enough. Given a function $f : \mathbb{R}^n \to \mathbb{R}$ we define $\partial_i f := \frac{\partial f}{\partial x_i}$ and the differential operator $\nabla f := \left(\frac{\partial f}{\partial x}\right)^{\top}$. For a mapping $F : \mathbb{R}^n \to \mathbb{R}^m$ we define the *ij*-th element of its $n \times m$ (transposed) Jacobian matrix as $(\nabla F)_{ij} := \frac{\partial F_j}{\partial x_i}$. \mathcal{O} is the "uniform big O" symbol, that is, $f(z, \varepsilon) = \mathcal{O}(\varepsilon)$ if and only if $|f(z, \varepsilon)| \leq C\varepsilon$ for a constant C independent of z and ε .

2. Parameter Estimation-based Observers

To apply the signal injection technique it is necessary to develop a slight variation of the main result of [22], where the full state—instead of part of it as done in [22]—is observed. For the sake of completeness we give also the proof of this result.

Proposition 1. Consider the nonlinear system

$$\dot{x} = f(x) + g(x)u$$

$$y = h(x)$$
(1)

where $x \in \mathbb{R}^n$, $y \in \mathbb{R}^p$, $u \in \mathbb{R}^m$ and g(x) is full rank, together with the following assumptions.

(A1) (PDE solvability) There exist mappings

 $\phi: \mathbb{R}^n \to \mathbb{R}^{n_z}, \ \beta: \mathbb{R}^p \times \mathbb{R}^m \to \mathbb{R}^{n_z},$

with $n_z \ge n - p$ satisfying the PDE

$$\nabla^{\top}\phi(x)[f(x) + g(x)u] = \beta(h(x), u)$$
⁽²⁾

(A2) (Left invertibility) There exists a mapping $\phi^L : \mathbb{R}^{n_z} \times \mathbb{R}^p \to \mathbb{R}^n$ such that

$$\phi^L(\phi(x), h(x)) = x. \tag{3}$$

(A3) (Consistent identification) There exists mappings

$$M: \mathbb{R}^{n_{\zeta}} \times \mathbb{R}^{n_{z}} \times \mathbb{R}^{p} \times \mathbb{R}^{m} \to \mathbb{R}^{n_{\zeta}}, \ N: \mathbb{R}^{n_{\zeta}} \times \mathbb{R}^{n_{z}} \times \mathbb{R}^{p} \times \mathbb{R}^{m} \to \mathbb{R}^{n_{z}},$$

with $n_{\zeta} \in \mathbb{N}_+$ such that the parameter estimator

$$\dot{\zeta} = M(\zeta, \mathfrak{z}, y, u) \tag{4}$$

$$\hat{\vartheta} = N(\zeta, \mathfrak{z}, y, u) \tag{5}$$

generates a consistent estimate for the nonlinear regression model

$$\dot{\boldsymbol{\mathfrak{z}}} = \beta(\boldsymbol{y}, \boldsymbol{u}) \tag{6}$$

$$y = h(\phi^L(\mathfrak{z} + \vartheta, y)), \tag{7}$$

where $\vartheta \in \mathbb{R}^{n_z}$ is a vector of constant, unknown parameters. That is, all signals are bounded and

$$\lim_{t \to \infty} |\hat{\vartheta}(t) - \vartheta| = 0.$$

Under these assumptions, the PEBO

$$\hat{x} = \phi^L(\mathfrak{z} + \hat{\vartheta}, y)$$

verifies $\lim_{t\to\infty} |\hat{x}(t) - x(t)| = 0.$

Proof 1. Defining the function $z = \phi(x)$, it follows from (2) that

$$\dot{z} = \beta(h(x), u). \tag{8}$$

This, together with (6) and an integration, implies that

$$z(t) - \mathfrak{z}(t) = \vartheta, \ \forall t \ge 0, \tag{9}$$

where $\vartheta := z(0) - \mathfrak{z}(0)$ is the integration *constant*. Now, Assumption (A2) ensures that

$$x = \phi^L(z, y) = \phi^L(\mathfrak{z} + \vartheta, y),$$

where we have used (9) to obtain the second identity. Replacing the expression above in the output map yields (7). The proof is completed invoking Assumption (A3) and defining the state estimate \hat{x} by replacing $\hat{\vartheta}$ in the place of ϑ in the equation above.

3. Main Idea and Motivating Example

Clearly, the design of the PEBO is simplified if additional signals are *available* for measurement. The main contribution of the paper is to propose a procedure—based on the signal injection technique of [6]—to generate an approximation of the signal $y_v = h_v(x) \in \mathbb{R}^p$, where we defined

$$h_v(x) \coloneqq \nabla^\top h(x)g(x)b \tag{10}$$

with $b \in \mathbb{R}^m$ a *free* vector utilized in the scaling of the signal injections.

To motivate the addition of this virtual output signal in the context of PEBO we present in this section its application for a benchmark example. Namely, a magnetic levitation system consisting of

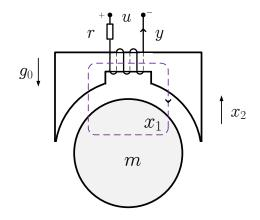


Figure 1: Levitated ball

an iron ball of mass m in a vertical magnetic field as shown in Fig. 1. Assuming the flux, denoted x_1 , and the current y are related by

$$x_1 = \frac{k}{1 - x_2}y$$

where k is a positive constant, $x_2 \in (-\infty, 1)$ is the distance between the centre of the ball and its nominal position and taking as state vector $x = col(x_1, x_2, m\dot{x}_2)$, the dynamics of the system is described by (1) with

$$f(x) = \begin{pmatrix} -\frac{r}{k}(1-x_2)x_1\\ \frac{x_3}{m}\\ \frac{1}{2k}x_1^2 - mg_0 \end{pmatrix}, \ g = \begin{pmatrix} 1\\ 0\\ 0 \end{pmatrix}, \ h(x) = \frac{1}{k}(1-x_2)x_1, \tag{11}$$

where u is the voltage, r is the inductors resistance and g_0 denotes the acceleration due to gravity—see [26] for additional details of the model.

It is clear that the observation of the state from the measurement of y seems a daunting task. Our objective is to design a PEBO assuming measurable the additional signal

$$y_v := h_v(x) = \nabla^\top h(x)g = \frac{1}{k}(1 - x_2).$$
 (12)

The first step is to solve the immersion PDE, which in this case becomes

$$\nabla^{\top}\phi(x)[f(x) + gu] = \beta(h(x), h_v(x), u).$$

Taking $n_z = 1$ a feasible solution is

$$\phi(x) = x_3, \ \beta(y, y_v, u) = \frac{1}{2k} \left(\frac{y}{y_v}\right)^2 - mg_0$$

The second step is the definition of the left inverse mapping, which can be chosen as¹

$$\phi^L(x_3, y, y_v) = \operatorname{col}\left(\frac{y}{y_v}, 1 - ky_v, x_3\right).$$

Finally, we proceed to determine the regression model and propose a parameter estimator. The dynamic part of the regression model (6)

$$\dot{\mathfrak{z}} = \frac{1}{2k} \left(\frac{y}{y_v}\right)^2 - mg_0. \tag{13}$$

¹Notice the addition of the new argument y_v in the definitions of β and ϕ^L .

However, h and h_v depend only on x_1, x_2 and the first two components of ϕ^L are also independent of x_3 —that we recall is $\phi(x)$ and it equals $\mathfrak{z} + \vartheta$ —consequently the composed mappings

$$y = h(\phi^{L}(\mathfrak{z} + \vartheta, y, y_{v}))$$

$$y_{v} = h_{v}(\phi^{L}(\mathfrak{z} + \vartheta, y, y_{v}))$$

are *independent* of ϑ , therefore, they cannot be used to pose the parameter estimation problem.

To obtain a regression model we use the dynamic relation $\dot{x}_2 = \frac{1}{m} x_3$ and express it as

$$m\dot{x}_2 = z = (\mathfrak{z} + \vartheta)$$

Applying the simple LTI filter $\frac{1}{\alpha p+1}$, with $p := \frac{d}{dt}$, $\alpha > 0$, to this equation yields the simple relation

$$Y = \vartheta + \epsilon_t \tag{14}$$

where we defined the measurable signals

$$Y \coloneqq \frac{p}{\alpha p + 1} m \hat{x}_2 - \frac{1}{\alpha p + 1} \mathfrak{z},\tag{15}$$

 ϵ_t is an exponentially decaying term stemming from the filters initial conditions with $\hat{x}_2 := 1 - ky_v$. Thus a parameter estimator is designed as

$$\dot{\hat{\vartheta}} = \gamma (Y - \hat{\vartheta}) \tag{16}$$

with $\gamma > 0$ the adaptation gain. Replacing (14) in (16), and defining the parameter error $\tilde{\vartheta} := \hat{\vartheta} - \vartheta$, we get the error equation

$$\tilde{\vartheta} = -\gamma \tilde{\vartheta} + \gamma \epsilon_t$$

that, clearly, converges to zero exponentially fast.

The derivations above are summarised in the proposition below.

Proposition 2. Consider the system (1), (11) with additional measurable signal (12). The PEBO (13), (15), (16) with

$$\hat{x} = \operatorname{col}\left(\frac{y}{y_v}, 1 - ky_v, \mathfrak{z} + \hat{\vartheta}\right)$$

ensures $\lim_{t\to\infty} |\hat{x}(t) - x(t)| = 0$ (exponentially fast).

4. Generation of Virtual Outputs via Signal Injection

In [6] a novel procedure to generate alternative virtual outputs via signal injection and filtering was proposed. In words, the idea is to add to the control signal a high-frequency small amplitude periodic signal that induces an oscillation in the signal $\nabla h^{\top}(x)g(x)b$ that can be recovered filtering the plant output. Under the standing assumption that there exists a dynamic exponentially stabilising controller with *inputs* y and $\nabla^{\top}h(x)g(x)b$ it is shown that the latter signal can be reconstructed with an accuracy $\mathcal{O}(\varepsilon)$, where ε is the period of the probing signal. In [6] it is then proposed to replace the signal $\nabla^{\top}h(x)g(x)b$ by its estimate in the controller and it is shown that the trajectories of the closed-loop system converge to a neighbourhood of the equilibrium with radius $\mathcal{O}(\sqrt{\varepsilon})$.

In this section we present the extensions of the results of [6] indicated in points (i)-(iii) of Section 1. Then, we investigate how to use the virtual outputs to simplify the design of PEBO, in both critical steps of solving the PDE (2) and ensuring the left invertibility of its solution.

4.1. Assumption for the ideal system

Similarly to [6], the following technical assumption regarding the global exponential stabilizability of the system (1) via dynamic feedback of the output y and the virtual output $y_v = h_v(x)$ defined in (10) is needed for further developments. The qualifier "globally" can be removed at the prize of doing, throughout the paper, a far more cumbersome local analysis—we avoid these complications for the sake of clarity.

Assumption 1. There exists a dynamic controller of the form

$$u = \beta(x_c, y, y_v)$$

$$\dot{x}_c = F(x_c, y, y_v)$$
(17)

with $\underline{\mathbf{x}}_c \in \mathbb{R}^{n_{x_c}}$, such that the zero equilibrium² of the system

$$\underline{\dot{\mathbf{x}}} = f(\underline{\mathbf{x}}) + g(\underline{\mathbf{x}})\beta(\underline{\mathbf{x}}_c, h(\underline{\mathbf{x}}), h_v(\underline{\mathbf{x}})) \underline{\dot{\mathbf{x}}}_c = F(\underline{\mathbf{x}}_c, h(\underline{\mathbf{x}}), h_v(\underline{\mathbf{x}}))$$
(18)

is globally *exponentially* stable.

To estimate the signal y_v we inject to the input of the plant a small amplitude, high-frequency signal

$$s_b \coloneqq s(\frac{t}{\varepsilon})b,\tag{19}$$

where $s(\cdot)$ is a 1-periodic, zero mean function and b is a free, m-dimensional, constant vector that "scales" the action of the probing signal for the various input channels. It is necessary, then, to prove that if we use this estimate, denoted \hat{y}_v , in the control law (17) with the probing signal s_b the trajectories of the closed-loop system will be "close" to those of the ideal system (18). More precisely, we need to prove that the error between the actual systems trajectories and the trajectories of the *averaged* ideal system is $\mathcal{O}(\varepsilon)$ —see [24] for details on this kind of analysis.

4.2. Behaviour of the perturbed system

To carry out the aforementioned task we first analyse the trajectories of the closed-loop system when, instead of y_v , we use in the controller a signal \breve{y}_v verifying

$$\breve{y}_v \coloneqq h_v(x) + \varepsilon \omega(x, t) + \varepsilon \kappa(x, \frac{t}{\varepsilon}) + \mathcal{O}(\varepsilon^2)$$
(20)

where ω is a small perturbation verifying $\|\omega(\cdot, t)\|_{\infty} \leq k_1$, and κ is bounded, has zero mean and is 1-periodic with respect to its second argument.³ We now consider the dynamic feedback law

$$u = \beta(x_c, y, \breve{y}_v) + s_b$$

$$\dot{x}_c = F(x_c, y, \breve{y}_v)$$
(21)

where s_b is given in (19), yielding the closed-loop system

$$\dot{x} = f(x) + g(x)\beta(x_c, h(x), \breve{y}_v) + s\left(\frac{t}{\varepsilon}\right)g(x)b$$

$$\dot{x}_c = F(x_c, h(x), \breve{y}_v).$$
(22)

 $^{^{2}}$ Without loss of generality it is assumed in all cases that the equilibrium of interest is the zero equilibrium.

³We will show below that it is possible to generate an estimate \hat{y}_v verifying the condition (20) assumed for \check{y}_v .

Define a fast time scale $\tau = \frac{t}{\varepsilon}$. The averaged system of (22) is

$$\begin{pmatrix} \dot{\bar{x}} \\ \dot{\bar{x}}_c \end{pmatrix} = \begin{pmatrix} f(\bar{x}) + g(\bar{x})\beta(\bar{x}_c, h(\bar{x}), h_v(\bar{x})) \\ F(\bar{x}_c, h(\bar{x}), h_v(\bar{x})) \end{pmatrix} + \varepsilon \begin{pmatrix} g(\bar{x})\partial_3\beta(\bar{x}_c, h(\bar{x}), h_v(\bar{x})) \\ \partial_3F(\bar{x}_c, h(\bar{x}), h_v(\bar{x})) \end{pmatrix} \omega(\bar{x}, \varepsilon\tau).$$
(23)

We have the following Lemma, whose proof is given in Appendix A.

Lemma 1. Consider the closed-loop system (22) and its averaged behaviour (23). For all initial conditions $(x(0), x_c(0)) \in \mathbb{R}^n \times \mathbb{R}^{n_{x_c}}$, there exists $\varepsilon^* > 0$, such that $\forall \varepsilon \in (0, \varepsilon^*]$,

$$\begin{pmatrix} x \\ x_c \end{pmatrix} = \begin{pmatrix} \bar{x} \\ \bar{x}_c \end{pmatrix} + \varepsilon S(\frac{t}{\varepsilon}) \begin{pmatrix} g(\bar{x})b \\ 0 \end{pmatrix} + \mathcal{O}(\varepsilon^2)$$
(24)

is satisfied where

$$S(\mu) \coloneqq \int_0^{\mu} s(\tau) \mathrm{d}\tau - \int_0^1 \int_0^{\sigma} s(\tau) \mathrm{d}\tau \mathrm{d}\sigma.$$

Moreover, the trajectories of the closed-loop system enter in finite time an invariant set, which is a neighbourhood of the equilibrium with radius $\mathcal{O}(\sqrt{\varepsilon})$.

4.3. Estimation of y_v

We are now in position to design an estimator \hat{y}_v for the virtual output. It is worth pointing out that in [6] the estimator is designed for the virtual output of *ideal system* (18), that is, ignoring the perturbation term $\Delta(\bar{\chi}, t)$ in (A.2). This estimate is clearly not useful for observer design, therefore, we propose to design the estimator for the practically realisable system (22). This result is contained in the proposition below whose proof is given in Appendix B.

Proposition 3. Suppose Assumption 1 holds and consider the dynamics of the system (22). Define the estimator of the virtual output y_v as

$$\hat{y}_{v}(t) = \frac{1}{\varepsilon} \frac{\frac{1}{n\varepsilon} \int_{t-n\varepsilon}^{t} (y(\mu) - \hat{\overline{y}}(\mu)) S(\frac{\mu}{\varepsilon}) d\mu}{\frac{1}{n\varepsilon} \int_{t-n\varepsilon}^{t} S^{2}(\frac{\mu}{\varepsilon}) d\mu},$$

$$\hat{\overline{y}}(t) = \frac{1}{n\varepsilon} \int_{t-n\varepsilon}^{t} y(\mu) d\mu.$$
(25)

The estimation error $\hat{y}_v - y_v$ is $\mathcal{O}(\varepsilon)$. More precisely,

$$\widehat{y}_{v}(t) = y_{v}(t) + \varepsilon \mathfrak{p}^{-1} \cdot \mathfrak{V}(t) + \mathcal{O}(\varepsilon^{2}) \cdot \mathbb{1}_{p},$$
(26)

where \mathfrak{p} is a constant independent of ε and $\mathfrak{V}(t)$ is a bounded function whose norm is also independent of ε . Therefore, the estimate \hat{y}_v also verifies (20) with κ equal to zero.

The following is an immediate corollary of Lemma 1 and Proposition 3.

Corollary 1. Suppose Assumption 1 holds and consider the dynamics of the system (1) in closed-loop with the control

$$u = \beta(x_c, y, \hat{y}_v) + s_b$$

$$\dot{x}_c = F(x_c, y, \hat{y}_v)$$
(27)

with \hat{y}_v generated via (25). For all initial conditions $(x(0), x_c(0)) \in \mathbb{R}^n \times \mathbb{R}^{n_{x_c}}$, there exists $\varepsilon^* > 0$, such that $\forall \varepsilon \in (0, \varepsilon^*]$ the trajectories of the closed-loop system enter in finite time an invariant set, which is a neighbourhood of the equilibrium with radius $\mathcal{O}(\sqrt{\varepsilon})$.

4.4. Relaxing the exponential stabilization requirement of Assumption 1

The following Proposition, whose proof is given in Appendix C, relaxes the exponential stabilization assumption to only *asymptotic* stabilization.

Proposition 4. Corollary 1 holds true even if we replace the "exponentially" qualifier in Assumption 1 by "asymptotically", with the only exception that the radius of the neighbourhood of the equilibrium to which the trajectories converge is $\mathfrak{D}(\varepsilon)$, with \mathfrak{D} a class \mathcal{K} function.

5. Using y_v to Relax the Assumptions of PEBO

Availability of the virtual output y_v —obtained via signal injection—allows us to relax the three assumptions imposed in Proposition 1 for the design of a PEBO.

Before presenting the new assumptions we notice that in the definition of y_v (10) we have the free m-dimensional vector b that should be added as an additional degree of freedom in the three new assumptions below—this clarification is omitted for brevity. Also, to avoid cluttering the notation in all mappings we have used the same symbols in both sets of assumptions, only modifying their arguments.

(A1') (PDE solvability) There exist mappings

$$\phi: \mathbb{R}^n \to \mathbb{R}^{n_z}, \ \beta_f: \mathbb{R}^p \times \mathbb{R}^p \to \mathbb{R}^{n_z}, \ \beta_g: \mathbb{R}^p \times \mathbb{R}^p \to \mathbb{R}^{n_z \times m}$$

with $n_z \ge n$ satisfying the PDE

$$f^{\top}(x)\nabla\phi(x) = \beta_f^{\top}(h(x), h_v(x))$$

$$g^{\top}(x)\nabla\phi(x) = \beta_g^{\top}(h(x), h_v(x))$$
(28)

(A2') (Left invertibility) There exists a mapping $\phi^L : \mathbb{R}^{n_z} \times \mathbb{R}^p \times \mathbb{R}^p \to \mathbb{R}^n$ such that

$$\phi^L(\phi(x), h(x), h_v(x)) = x.$$
 (29)

(A3') (Consistent identification) There exists mappings

$$M: \mathbb{R}^{n_{\zeta}} \times \mathbb{R}^{n_{z}} \times \mathbb{R}^{p} \times \mathbb{R}^{p} \times \mathbb{R}^{m} \to \mathbb{R}^{n_{\zeta}}, \ N: \mathbb{R}^{n_{\zeta}} \times \mathbb{R}^{n_{z}} \times \mathbb{R}^{p} \times \mathbb{R}^{p} \times \mathbb{R}^{m} \to \mathbb{R}^{n_{z}},$$

with $n_{\zeta} \in \mathbb{N}_+$ such that the parameter estimator

$$\dot{\zeta} = M(\zeta, \mathfrak{z}, y, y_v, u) \tag{30}$$

$$\hat{\vartheta} = N(\zeta, \mathfrak{z}, y, y_v, u) \tag{31}$$

generates a consistent estimate for the nonlinear regression model

$$\dot{\boldsymbol{j}} = \beta(\boldsymbol{y}, \boldsymbol{y}_{\boldsymbol{v}}, \boldsymbol{u}) \tag{32}$$

$$y = h(\phi^L(\mathfrak{z} + \vartheta, y, y_v)), \tag{33}$$

where

$$\beta(y, y_v, u) := \beta_f(y, y_v) + \beta_g(y, y_v)u.$$

Notice that—exploiting the affine dependence on u of the PDE (2)—we have split it into two parts in Assumption (A1'). It is interesting to observe also that the addition of the virtual output considerably simplifies the solution of the second PDE in (28). Indeed, we recall that it can be written in the form

$$\nabla^{\top}\phi(x)g(x) = \beta_g\big(h(x), \nabla^{\top}h(x)g(x)b\big)$$
(34)

where we underscore the presence of the matrix g(x) on both sides of the equation. Moreover, the *free* vector b can be selected to simplify the solution, a fact that is illustrated in the example of Subsection 7.2.

6. A procedure to solve the PDE (28)

In this section we show that the solution of the key PDE (28) can be translated into the solvability of a set of (nonlinear) algebraic equations and an, easily verifiable, integrability condition—both steps disposing of several free mappings.

Decomposing the vectors $\phi(x)$ and $\beta_f(h(x), h_v(x))$ into its n_z components $\phi_i(x)$ and $\beta_{f,i}(h(x), h_v(x))$ the first equation of (28) can be equivalently written as

$$f^{\top}(x)\nabla\phi_i(x) = \beta_{f,i}(h(x), h_v(x)), \ i = 1, \dots, n_z.$$
 (35)

The general solution of these equations is of the form

$$\nabla\phi_i(x) = \left(f^{\top}(x)\right)^{\dagger}\beta_{f,i}\left(h(x), h_v(x)\right) + \left[I - \left(f^{\top}(x)\right)^{\dagger}f^{\top}(x)\right]\mathcal{P}(x) =: \Phi_i^f(x)$$
(36)

with $\mathcal{P}: \mathbb{R}^n \to \mathbb{R}^n$ is a *free* mapping and we recall that $(\cdot)^{\dagger}$ stands for the pseudo-inverse.

Similarly, denoting with $\beta_{g,i}^{\top}(h(x), h_v(x))$ the *i*-th row of $\beta_g(h(x), h_v(x))$, the second equation of (28) can be written element-by-element as

$$g^{\top}(x)\nabla\phi_i(x) = \beta_{g,i}^{\top}\big(h(x), h_v(x)\big), \ i = 1, \dots, n_z$$
(37)

whose solution is

$$\nabla\phi_i(x) = \left(g^{\top}(x)\right)^{\dagger}\beta_{g,i}^{\top}\left(h(x), h_v(x)\right) + \left[I - \left(g^{\top}(x)\right)^{\dagger}g^{\top}(x)\right]\mathcal{Q}(x) =: \Phi_i^g(x)$$
(38)

with $Q : \mathbb{R}^n \to \mathbb{R}^n$ a free mapping.

For the right hand sides of (36) and (38) to qualify as solutions of the PDE it is necessary to impose the following two additional constraints.

(C1) Both expressions are equal, that is,

$$\Phi_i^f(x) = \Phi_i^g(x), \ i = 1, \dots, n_z.$$
(39)

(C2) The mappings $\Phi_i^f(x)$ are gradient vector fields⁴, that is

$$\nabla \Phi_i^f(x) = \left(\nabla \Phi_i^f(x)\right)^\top, \ i = 1, \dots, n_z.$$
(40)

The derivations above established the following proposition.

Proposition 5. For all mappings

$$\beta_{f,i}: \mathbb{R}^p \times \mathbb{R}^p \to \mathbb{R}, \ \beta_{g,i}: \mathbb{R}^p \times \mathbb{R}^p \to \mathbb{R}^m, \ \mathcal{P}: \mathbb{R}^n \to \mathbb{R}^n, \ \mathcal{Q}: \mathbb{R}^n \to \mathbb{R}^n$$

verifying (39) and (40), where $\Phi_i^f(x)$ and $\Phi_i^g(x)$ are defined in (36) and (38), respectively, the mapping

$$\phi(x) = \int_0^1 (\Phi^f(sx))^\top x ds$$

is a solution of the PDE (28).

7. Examples

In this section we give several examples that illustrate the use of the various propositions above.

⁴This condition stems from the well-known Poincare's Lemma.

7.1. Solving the PDE for an indistinguishable system

Consider the system

$$\dot{x}_1 = x_2 + u$$

 $\dot{x}_2 = x_1$
 $y = x_1^2$.

Clearly, y cannot help distinguish between $\pm x_1$. This system is of instantaneous indistinguishability [5]. Some simple computations show that $h_v(x) = 2x_1$ and, using this virtual output, the PDE (28) admits the solution

$$\phi(x) = x_2, \ \beta_f(h(x), h_v(x)) = \frac{1}{2}h_v(x), \ \beta_g(h(x), h_v(x)) = 0.$$

7.2. Solving the PDE for a port-Hamiltonian system

Consider the port-Hamiltonian system [27]

$$\dot{x} = F(x)\nabla H(x) + g(x)u$$

 $y = x_a$

with $x \coloneqq \operatorname{col}(x_u, x_a) \in \mathbb{R}^n$, $x_u \in \mathbb{R}^{n-m}$, $x_a \in \mathbb{R}^m$, $u \in \mathbb{R}^m$, $H : \mathbb{R}^n \to \mathbb{R}$ the systems Hamiltonian, $F : \mathbb{R}^n \to \mathbb{R}^{n \times n}$ verifies

$$F(x) + F^{\top}(x) \le 0,$$

and

$$g(x) = \left(\begin{array}{c} 0\\ g_a(x) \end{array}\right).$$

The virtual output is, clearly, $y_v = g_a(x)b$. To streamline the next proposition, and consistent with the definition of x lets partition F(x) as

$$F(x) = \begin{pmatrix} F_{uu}(x) & F_{ua}(x) \\ F_{au}(x) & F_{aa}(x) \end{pmatrix}.$$

Proposition 6. If there exist constant matrices $b \in \mathbb{R}^m$, $P_u \in \mathbb{R}^{n \times (n-m)}$, $P_a \in \mathbb{R}^{n \times m}$ and a mapping $\mathcal{T} : \mathbb{R}^m \times \mathbb{R}^{m \times m} \to \mathbb{R}^n$ satisfying the *algebraic* equation

$$\mathcal{T}(x_a, g_a(x)b) = \left(P_u F_{uu}(x) + P_a F_{au}(x)\right) \nabla_{x_u} H(x) + \left(P_u F_{ua}(x) + P_a F_{aa}(x)\right) \nabla_{x_a} H(x), \tag{41}$$

then the PDE (28) admits a solution

$$\phi(x) = P_u x_u + P_a x_a$$

$$\beta_f(x_a, g_a(x)b, u) = \mathcal{T}(x_a, g_a(x)b)$$

$$\beta_g(x_a, g_a(x)b, u) = P_a g_a(x).$$

Proof 2. The proof is established using the virtual output and differentiating $\phi(x)$.

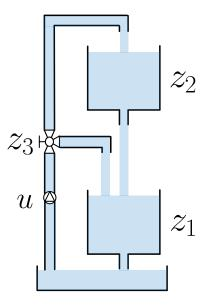


Figure 2: Two tank system

7.3. Application to a two-tank system

In this subsection, a two-tank system is utilized to verify the procedure to solve the PEBO PDE, proposed in Section 6. Consider the two-tank system depicted in Fig 2. As shown in [7] the dynamics is described by (1) with

$$\dot{z} = \begin{pmatrix} -\frac{a_1}{A_1}\sqrt{z_1} + \frac{a_2}{A_1}\sqrt{z_2} \\ -\frac{a_2}{A_2}\sqrt{z_2} \\ 0 \end{pmatrix} + \begin{pmatrix} \frac{1}{A_1}z_3 \\ \frac{1}{A_2}(1-z_3) \\ 0 \end{pmatrix} u, \ y = z_1$$

where the states $z_1, z_2 \in \mathbb{R}_+$ represent the water level in the lower and upper tank, the *constant* $z_3 \in [0, 1]$ is the unknown valve parameter, with the extreme values corresponding to fully open and closed, and all the parameters are positive constants.

The virtual output is $h_v(z) = \frac{z_3}{A_1}$. To simplify the dynamics we introduce the change of coordinates

$$x = \left(\begin{array}{c} A_1 z_1 + A_2 z_2 \\ z_2 \\ z_3 \end{array}\right),$$

for which the dynamics are given by

$$\dot{x}_1 = -a_1\sqrt{y} + u \dot{x}_2 = \frac{a_2}{A_2}\sqrt{x_2} + \frac{1}{A_2}(1-x_3)u \dot{x}_3 = 0,$$

where, with some abuse of notation, we have written the first term in the right hand side of the x_1 dynamics in terms of $y(=z_1)$. We have the following proposition.

Proposition 7. A family of solutions of the PDE (28) for the two-tank system dynamics are given by

$$\phi(x) = \gamma_1(x_3)x_1 + \gamma_2(x_3) \tag{42}$$

$$\beta(y, y_v) = \gamma_1(A_1 y_v)(-a_1 \sqrt{y} + u).$$
(43)

with $\gamma_1, \gamma_2 : \mathbb{R}_+ \to \mathbb{R}$ free functions.

Proof 3. The PDEs (28) take the form

$$\nabla_{x_1}\phi(x)(-a_1\sqrt{y}) + \nabla_{x_2}\phi(x)(\frac{a_2}{A_2}\sqrt{x_2}) = \beta_f(y, y_v)$$

$$\nabla_{x_1}\phi(x) + \nabla_{x_2}\phi(x)(\frac{1}{A_2}(1-x_3)) = \beta_g(y, y_v).$$

From the equations above we conclude that ϕ cannot depend on x_2 and its dependence with respect to x_1 should be linear. On the other hand, it can depend on x_3 via arbitrary functions. Replacing this facts in the equations above denied the functions $\beta_f(y, y_v)$ and $\beta_g(y, y_v)$.

The obtained solution is left invertible with

$$x_{1} = \frac{\phi(x) - \gamma_{2}(A_{1}y_{v})}{\gamma_{1}(A_{1}y_{v})}$$
$$x_{2} = \frac{\phi(x) - \gamma_{2}(A_{1}y_{v})}{\gamma_{1}(A_{1}y_{v})A_{2}} - \frac{A_{1}y}{A_{2}}$$
$$x_{3} = A_{1}y_{v}.$$

Clearly, the PDE solution is left invertible when $\gamma_1 \neq 0$ for all x.

7.4. Simulation results of the magnetic levitation system (cont'd)

In this subsection we present some simulation results of the magnetic levitation system studied in Section 3. The system is placed in closed-loop with the full state-feedback asymptotically stabilising passivity-based controller proposed in [23], where the states are replaced by the estimates generated via PEBO with signal injection.

The control law is given by

$$u = ry + K_P \left(\frac{1}{a} (\hat{x}_1 - \sqrt{2kmg_0}) + \hat{x}_2 - x_{2*} \right) - \frac{\alpha}{m} \hat{x}_3 - \frac{r}{a} \left(\frac{1}{2k} \hat{x}_1^2 - mg_0 \right) + s \left(\frac{t}{\varepsilon} \right)$$

where $x_{2*} \in (-\infty, 1)$ is the desired position of the ball and the PEBO with virtual output is generated by

$$\dot{\mathfrak{z}} = \frac{1}{2k} \left(\frac{y}{\hat{y}_v}\right)^2 - mg_0$$

$$Y = \frac{p}{\alpha p + 1} mx_2 - \frac{1}{\alpha p + 1} \mathfrak{z}$$

$$\dot{\vartheta} = \gamma (Y - \vartheta)$$

$$\hat{x} = \operatorname{col} \left(\frac{y}{\hat{y}_v}, 1 - k\hat{y}_v, \mathfrak{z} + \vartheta\right)$$

with \hat{y}_v obtained from (25).

The simulation scenario was as follows: all parameters of the system are set equal to one, the controller gains were $K_P = 12$, a = 1, b = 1, $\alpha = 4.5$ and $\gamma = 1$. The desired position is $x_{2*} = 0.5$, the initial values are given as $x(0) = \operatorname{col}(0, 0, 0)$, $\mathfrak{z}(0) = 1$, $\vartheta(0) = 0$ and the initial conditions of the filters set to zero. A 10^{-3} -periodic sine function is utilized as signal injection, which corresponds to $\varepsilon = 0.001$.

The simulation results are given in Fig. 3, which shows the evolution of all signals of interest. The plot of the virtual output and its estimate verify the efficiency of the estimator (25), since consistent with the prediction of the theory, the estimation error is around $\mathcal{O}(\varepsilon)$. The plot of dynamic extension \mathfrak{z} and x_3 clearly illustrate that, after a certain transient due to the initial error of \hat{y}_v , they verify the relation $\mathfrak{z}(t) = x_3(t) + \vartheta$, with the constant deviation being effectively estimated as seen from the plot of \hat{x}_3 . The history of the control input u, is shown in the last figure with and without signal injection term s_b , highlighting that the high frequency signal added to the input is effectively "filtered" by the system dynamics rendering it, essentially, unobservable.

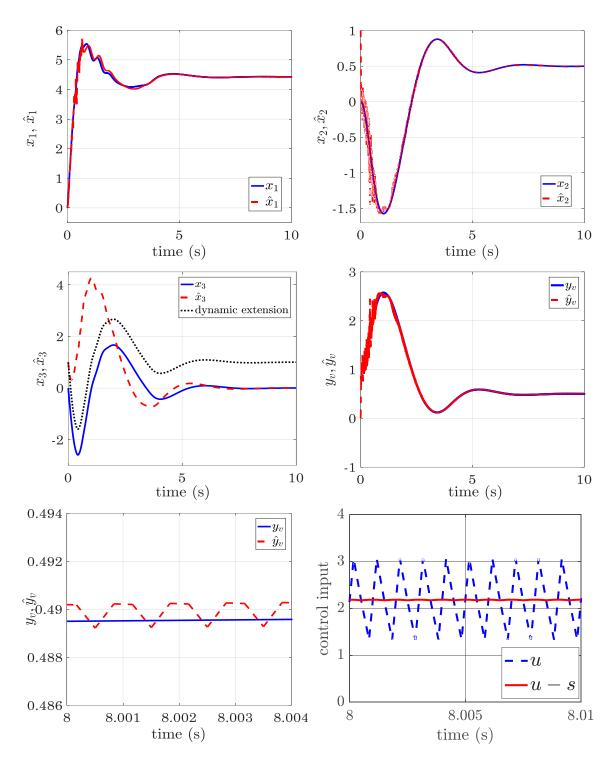


Figure 3: Simulation results of the levitated ball

8. Conclusions and Future Research

We have investigated how to relax the conditions for the design of the PEBO for nonlinear systems reported in [22]. The first modification is the introduction of the signal injection proposed in [6] to generate new "virtual outputs" that are incorporated in the PEBO design. To carry out this objective it was necessary to provide some extensions to the work of [6]. Although not discussed in this paper it is clear that the addition of these new outputs also relaxes the left invertibility and parameter identifiability conditions of PEBO—these features are illustrated with some representative examples including a novel sensorless controller for a magnetic levitation system. The second main modification is to translate the problem of solving the key PDE into the solution of a set of nonlinear algebraic equations and an integrability condition, with both steps including some free parameters. This new procedure is similar to the so-called "algebraic solution" of interconnection and damping assignment passivity-based controllers proposed in [9], see also [21], which has proven successful in some applications where solving the PDE is a hard task.

Some problems that need to be further studied include the following,

- Identify physical systems satisfying the relaxed requirements of PEBO, especially for electromechanical systems to obtain sensorless controllers.
- Study the sensitivity of PEBO to measurement noise, this issue is particularly critical since PEBO sometimes involves the open-loop integration of signals.
- Investigate the conditions under which PEBO yields a "tractable" parameter estimation problem beyond the linear dependence case studied in [22]—considering, for instance, monotonicity or convexity/concavity dependences.
- The connection between PEBO, KKL and immersion and invariance observers is currently under investigation and we expect to report soon a unifying framework for all of them.

Acknowledgement

This paper is partly supported by the National Natural Science Foundation of China (61473183, U1509211), the Government of Russian Federation (074U01, GOSZADANIE 2014/190 (project 2118), and the Ministry of Education and Science of Russian Federation (14.Z50.31.0031). The support provided by China Scholarship Council during a visit of the first author to L2S, CNRS-CentraleSupélec is acknowledged.

References

- M. Alamir, Optimization based non-linear observers revisited, Int. J. of Control., vol. 72, pp. 1204-1217, 1999.
- [2] V. Andrieu and L. Praly, On the existence of a Kazantzis-Kravaris/Luenberger observer, SIAM J. on Control and Optim., vol. 45, pp. 432-456, 2006.
- [3] M. Arcak and P. Kokotović, Nonlinear observers: a circle criterion design and robustness analysis, *Automatica*, vol. 37, pp. 1923-1930, 2001.
- [4] A. Astolfi, D. Karagiannis and R. Ortega, Nonlinear and Adaptive Control with Applications, Springer, London, 2008.
- [5] G. Besançon, Nonlinear Observers and Applications, Springer, 2007.
- [6] P. Combes, A. K. Jebai, F. Malrait, P. Martin and P. Rouchon, Adding virtual measurements by signal injection, 2016 American Control Conference, Boston, USA, July 6-8, pp. 999-1005, 2016.

- [7] E. García-Canseco, D. Jeltsema, R. Ortega and J. M.A. Scherpen, Power-based control of physical systems, *Automatica*, vol. 46, pp. 127-132, 2010.
- [8] F. Esfandiari and H. K. Khalil, Output feedback stabilization of fully linearizable systems, Int. J. of Control, vol. 56, pp. 1007-1037, 1992.
- [9] K. Fujimoto and T. Sugie, Canonical transformation and stabilization of generalized Hamiltonian systems, Systems & Control Letters, vol. 42, pp. 217-227, 2001.
- [10] J. P. Gauthier and I. Kupka, Deterministic Observation Theory and Applications, Cambridge University Press, 2001.
- [11] J. P. Gauthier, H. Hammouri and S. Othman, A simple observer for nonlinear systems applications to bioreactors, *IEEE Trans. on Automatic Control*, vol. 37, pp. 875-880, 1992.
- [12] G. Hernandez-Gonzalez and R. Iravani, Current injection for active islanding detection of electronically-interfaced distributed resources. *IEEE Trans. on Power Delivery*, Vol. 21, No. 3, pp. 1698-1705, 2006.
- [13] J. Holtz, Sensorless control of induction motor drives, Proc. of the IEEE, vol. 90, pp. 1359-1394, 2002.
- [14] D. Karagiannis, D. Carnevale and A. Astolfi, Invariant manifold based reduced-order observer design for nonlinear systems, *IEEE Trans. on Automatic Control*, vol. 53, pp. 2602-2614, 2008.
- [15] N. Kazantzis and C. Kravaris, Nonlinear observer design using Lyapunov's auxiliary theorem, Systems & Control Letters, vol. 34, pp. 241-247, 1998.
- [16] H. K. Khalil, Noninear Systems, Prentice-Hall, New Jersey, 2002.
- [17] G. Kreisselmeier and R. Engel, Nonlinear observers for autonomous Lipschitz continuous systems, IEEE Trans. on Automatic Control, vol. 48, pp. 451-464, 2003.
- [18] A. J. Krener and A. Isidori, Linearization by output injection and nonlinear observers, Systems & Control Letters, vol. 3, pp. 47-52, 1983.
- [19] D. G. Luenberger, Observers for multivariable systems, *IEEE Trans. on Automatic Control*, vol. 11, No. 2, pp. 190-197, 1966.
- [20] P. T. Kabamba, S. M. Meerkov and E-K. Poh, Pole placement capabilities of vibrational control, *IEEE Trans. on Automatic Control*, vol. 43, pp. 1256-1261, 1998.
- [21] R. Ortega and E. G. Canseco, Interconnection and damping assignment passivity-based control: A survey, *European J. of Control*, vol. 10, pp. 432-450, 2004.
- [22] R. Ortega, A. Bobtsov, A. Pyrkin and S. Aranovskiy, A parameter estimation approach to state observation of nonlinear systems, Systems & Control Letters, vol. 85, pp. 84-94, 2015.
- [23] R. Ortega, A. J. van der Schaft, I. Mareels and B. Maschke, Putting energy back in control, *IEEE Control Systems Magazine*, vol. 21, pp. 18-33, 2001.
- [24] J. A. Sanders, F. Verhulst, J. Murdock, Averaging Methods in Nonlinear Dynamical Systems, Springer, New York, 2007.
- [25] S. Sastry and M. Bodson, Adaptive Control: Stability, Convergence and Robustness, Prentice Hall, Englewood Cliffs, NJ, 1989.

- [26] M. Torres and R. Ortega, Feedback linearization, integrator backstepping and passivity-based controller design: A comparison example, in *Perspectives in Control: Theory and Application*, ed. D. Normand-Cyrot, Springer-Verlag, Londres, 1998.
- [27] A. J. van der Schaft, L₂-gain and Passivity Techniques in Nonlinear Control, Springer, 2017.

Appendix A. Proof of Lemma 1

Define $\chi \coloneqq \operatorname{col}(x, x_c)$. In the fast time scale $\tau = \frac{t}{\varepsilon}$, the dynamics become

$$\frac{\mathrm{d}\chi}{\mathrm{d}\tau} = \varepsilon \left(F_1^{(1)}(\chi) + F_1^{(2)}(\chi)s(\tau) \right) + \varepsilon^2 F_2(\chi,\tau) + \mathcal{O}(\varepsilon^3),$$

where

$$F_{1}^{(1)} := \begin{pmatrix} f(x) + g(x)\beta(x_{c}, h(x), h_{v}(x)) \\ F(x_{c}, h(x), h_{v}(x)) \end{pmatrix},$$

$$F_{1}^{(2)} := \operatorname{col}(g(x)b, 0),$$

$$F_{2} := \begin{pmatrix} g(x)\partial_{3}\beta(x_{c}, y, \breve{y}_{v}) \cdot \left(\kappa(x, \frac{t}{\varepsilon}) + \omega(x, t)\right) \\ \partial_{3}F(x_{c}, y, \breve{y}_{v}) \left(\kappa(x, \frac{t}{\varepsilon}) + \omega(x, t)\right) \end{pmatrix}.$$
(A.1)

Following [6], we use the second-order averaging approach to obtain the averaged system of (22). Considering the periodic terms $F_1^{(2)}(\chi)s(\tau)$ and $\kappa(\tau)$, the averaged system in time scale t is⁵

$$\dot{\bar{\chi}} = \begin{pmatrix} f(\bar{x}) + g(\bar{x})\beta(\bar{x}_c, h(\bar{x}), h_v(\bar{x})) \\ F(\bar{x}_c, h(\bar{x}), h_v(\bar{x})) \end{pmatrix} + \varepsilon \Delta(\bar{\chi}, t),$$
(A.2)

where

$$\begin{split} \Delta(\bar{\chi}, \varepsilon\tau) &\coloneqq \operatorname{col}(\Delta_1, \Delta_2) \\ &= \begin{pmatrix} g(\bar{x}) \cdot \partial_3 \beta(\bar{x}_c, y, \check{y}_v) \omega(\bar{x}, \varepsilon\tau) \\ \partial_3 F(\bar{x}_c, y, \check{y}_v) \omega(\bar{x}, \varepsilon\tau) \end{pmatrix}, \end{split}$$

which is a perturbed system of the nominal system (18). In the interval $[t, t + \mathcal{O}(1/\varepsilon))$ we have

$$\begin{pmatrix} x \\ x_c \end{pmatrix} = \begin{pmatrix} \bar{x} \\ \bar{x}_c \end{pmatrix} + \varepsilon S(\frac{t}{\varepsilon}) \begin{pmatrix} g(\bar{x})b \\ 0 \end{pmatrix} + \mathcal{O}(\varepsilon^2).$$
(A.3)

Thus, noticing that

$$\nabla^{\top} h(\mathfrak{x}) g(\mathfrak{x}) b S(\frac{t}{\varepsilon}) = h_v(x(t)) S(\frac{t}{\varepsilon}) + \mathcal{O}(\varepsilon),$$

with $\mathfrak{x} := x(t) - \varepsilon g(x) b S(\frac{t}{\varepsilon}) + \mathcal{O}(\varepsilon^2)$, we have

$$y = h(\bar{x}) + \varepsilon h_v(x)S + \mathcal{O}(\varepsilon^2)$$
(A.4)

Let us proceed now with the perturbation analysis of the *averaged* system. According to Assumption 1, for $(\bar{x}, \bar{x}_c) \in \mathcal{D} \subset \mathbb{R}^n \times \mathbb{R}^{n_{x_c}}$, where \mathcal{D} is any compact set covering the equilibrium, there exist nonnegative constants k_i (i = 2, ..., 5) such that $|\Delta_1| \leq k_2 |\bar{\chi}| + k_3$ and $|\Delta_2| \leq k_4 |\bar{\chi}| + k_5$. Define

$$\mathbf{F}(\underline{\mathbf{x}},\underline{\mathbf{x}}_c) := \begin{pmatrix} f(\underline{\mathbf{x}}) + g(\underline{\mathbf{x}})\beta(\underline{\mathbf{x}}_c, h(\underline{\mathbf{x}}), h_v(\underline{\mathbf{x}})) \\ F(\underline{\mathbf{x}}_c, h(\underline{\mathbf{x}}), h_v(\underline{\mathbf{x}})) \end{pmatrix}$$

 $^{5(\}bar{\cdot})$ denotes the states in the averaged system.

According to the converse Lyapunov theorem of exponential stability [16], there exist a smooth and positive definite function $V(\chi)$ and constants $c_i \in \mathbb{R}_+$ (i = 1, ..., 3) for $(\underline{\mathbf{x}}, \underline{\mathbf{x}}_c) \in \mathbb{R}^n \times \mathbb{R}^{n_{x_c}}$ such that

$$c_1 |\underline{\chi}|^2 \le V(\underline{\chi}) \le c_2 |\underline{\chi}|^2,$$

$$\nabla^\top V(\underline{\chi}) \mathbf{F}(\underline{\mathbf{x}}, \underline{\mathbf{x}}_c) \le -c_3 |\underline{\chi}|^2.$$

For any \mathcal{D} there exists a constant c_4 such that $c_4 := \sup_{\chi \in \mathcal{D}} |\nabla V(\underline{\chi})|$. For the averaged (\bar{x}, \bar{x}_c) -system (A.2), we have

$$\dot{V}(\bar{x}, \bar{x_c}) \le -c_5 |\bar{\chi}|^2 + \varepsilon c_6$$

where $c_5(\varepsilon) = c_3 - \varepsilon \max(k_2, k_4)/2$ and $c_6 = \max(k_2, k_4)c_4^2/2 + c_4 \max(k_3, k_5)$. There exists a constant $\varepsilon^{(1)} \in (0, 1]$ such that $c_5(\varepsilon^{(1)}) > 0$, and define $\underline{c}_5 = c_5(\varepsilon^{(1)})$. It yields that for $\ell \in (0, 1)$,

$$\dot{V}(\bar{x}, \bar{x}_c) \le -(1-\ell)\underline{c}_5|\bar{\chi}|^2, \quad \forall \bar{\chi} \notin \Omega^{(1)}$$

where

$$\Omega^{(1)} \coloneqq \left\{ \bar{\chi} \in \mathbb{R}^{n+n_{x_c}} \middle| |\bar{\chi}| \le \sqrt{\varepsilon \frac{c_6}{\ell \underline{c}_5}} \right\}.$$

There exists $\varepsilon^{(2)} \in (0,1]$ such that $\Omega^{(1)} \subset \mathcal{D}$, thus selecting ε^* as $\varepsilon^* = \min(\varepsilon^{(1)}, \varepsilon^{(2)})$. For $\varepsilon \in (0, \varepsilon^*]$, the state of averaged system will exponentially converge into an invariant set with radius $\mathcal{O}(\sqrt{\varepsilon})$.

The correlation (A.3) and Proposition 3 holds in the interval $[0, \mathcal{O}(1/\varepsilon))$. Suppose an interval $[0, T_1^*] \subset [0, \mathcal{O}(1/\varepsilon))$, where $T_1^* := k_1^*/\varepsilon$ and $k_1^* \in \mathbb{R}_+$. According to the second-order average theorem, there is another averaged system, namely Ave-2-system⁶, having the same dynamical equation as (A.2) with the initial value as

$$\bar{\chi}^{(2)}(T_1^*) = \bar{\chi}(T_1^*),$$

and its flow is defined as $\bar{\chi}^{(2)}(t; T_1^*, \chi(T_1^*))$. It should be pointed out that the Ave-2-system is asymptotically stable w.r.t. an invariant set. Thus there always exists a moment $T_2^* := T_1^* + k_2^* / \varepsilon$ such that

$$\begin{pmatrix} x \\ x_c \end{pmatrix} = \begin{pmatrix} \bar{x}^{(2)} \\ \bar{x}_c^{(2)} \end{pmatrix} + \varepsilon S(\frac{t}{\varepsilon}) \begin{pmatrix} g(\bar{x}^{(2)}) \\ 0 \end{pmatrix} + \mathcal{O}(\varepsilon^2).$$
(A.5)

holds in $[T_1^*, T_2^*]$, and

$$y(t) = h(\bar{x}^{(2)}(t)) + \varepsilon h_v(\bar{x}^{(2)}(t))S(\frac{t}{\varepsilon}) + \mathcal{O}(\varepsilon^2)$$

Eq. (26) still holds in the interval $[T_1^*, T_2^*]$.

Iterating the above procedure to construct the Ave-*i*-system (i = 3, ..., n, ...) with updated initial states

$$\bar{\chi}^{(i)}(T^*_{i-1}) = \bar{\chi}^{(i-1)}(T^*_{i-1}),$$

which do not need to be known in the design, with

$$T_i^* = \sum_{j=1}^i \frac{k_i^*}{\varepsilon},$$

it yields

$$\begin{pmatrix} x \\ x_c \end{pmatrix} = \begin{pmatrix} \bar{x}^{(i)} \\ \bar{x}_c^{(i)} \end{pmatrix} + \varepsilon S(\frac{t}{\varepsilon}) \begin{pmatrix} g(\bar{x}^{(i)}) \\ 0 \end{pmatrix} + \mathcal{O}(\varepsilon^2).$$
(A.6)

We obtain that the virtual output estimator in Proposition 3 still works with the accuracy as (26) in $[T_i^*, T_{i+1}^*]$. Notice that $\mathcal{O}(\sqrt{\varepsilon}) + \mathcal{O}(\varepsilon) = \mathcal{O}(\sqrt{\varepsilon})$, for $\varepsilon \in (0, 1)$. It completes the proof.

⁶The superscript $(\cdot)^{(i)}$ denotes the state in the Ave-*i*-system.

Appendix B. Proof of Proposition 3

Caveat: We should bear in mind that we do not know whether $\check{y}_v = \hat{y}_v$ verifies (20). Thus, the result in Lemma 1 cannot be utilized in the proof. However, even if \hat{y}_v is not in the form (20), following the similar analysis method in Appendix A, there exists an averaged system which keeps the relationship (A.4) when probing signals. This is the key identity in the following proof, *i.e.*, (B.1). To avoid cluttering the notations, whenever clear from context, we still use ' $(\bar{\cdot})$ ' to denote the states of this new averaged system.

The proof mimics the derivations of [6]. Assumptions 1 guarantees that \dot{y} , \ddot{y} and \dot{y}_v exist for the averaged system (A.2). We can, thus, obtain a Taylor series expansion of third order and second order of \bar{y} and \bar{y}_v , respectively. That is,

$$\bar{y}(t-\tau) = \bar{y}(t) - \tau \dot{\bar{y}}(t) + \frac{\tau^2}{2} \ddot{\bar{y}}(t) + \tau^3 \Delta_1(t,\tau)$$
$$\bar{y}_v(t-\tau) = \bar{y}_v(t) - \tau \dot{\bar{y}}_v(t) + \tau^2 \Delta_2(t,\tau).$$

The accuracy of the estimate of y_v is given as follows.

$$\begin{aligned} \widehat{y}(t) &= \frac{1}{n\varepsilon} \int_{0}^{n\varepsilon} \left(\bar{y}(t) - \tau \dot{y}(t) + \frac{1}{2} \tau^{2} \ddot{y}(t) + \tau^{3} \Delta_{1}(t,\tau) \right) \mathrm{d}\tau \\ &+ \frac{1}{n} \int_{0}^{n\varepsilon} \left(\bar{y}_{v}(t) - \dot{y}_{v}(t)\tau + \tau^{2} \Delta_{2}(t,\tau) \right) S\left(\frac{t-\tau}{\varepsilon}\right) \mathrm{d}\tau + \varepsilon^{2} \mathbb{V}\left(\frac{t}{\varepsilon}\right) \end{aligned} \tag{B.1}$$
$$&= \bar{y}(t - \frac{n\varepsilon}{2}) + \varepsilon^{2} \left(\frac{n^{2}}{24} \ddot{y}(t) + \dot{y}_{v}(t) S\left(\frac{t}{\varepsilon}\right) \right) + \varepsilon^{2} \mathbb{V}\left(\frac{t}{\varepsilon}\right) + \mathcal{O}(\varepsilon^{3}), \end{aligned}$$

$$\begin{pmatrix} \frac{1}{n\varepsilon} \int_{t-n\varepsilon}^{t} S^{2}(\frac{\mu}{\varepsilon}) d\mu \end{pmatrix} \cdot \hat{y}_{v}(t) = \frac{1}{\varepsilon} \frac{1}{n\varepsilon} \int_{t-n\varepsilon}^{t} \left[\bar{y}(\mu) + \varepsilon y_{v}(\mu) S(\frac{\mu}{\varepsilon}) + \varepsilon^{2} \nu - \bar{y}(\mu - \frac{n\varepsilon}{2}) - \varepsilon^{2} \left(\frac{n^{2}}{24} \ddot{y}(\mu) + \dot{y}_{v}(\mu) S(\frac{\mu}{\varepsilon}) \right) - \varepsilon^{2} \nabla(\frac{\mu}{\varepsilon}) + \mathcal{O}(\varepsilon^{3}) \right] S(\frac{\mu}{\varepsilon}) d\mu$$

$$= \left(\frac{1}{n\varepsilon} \int_{t-n\varepsilon}^{t} S^{2}(\frac{\mu}{\varepsilon}) d\mu \right) \cdot y_{v}(t) + \varepsilon \mathfrak{V}(t) + \mathcal{O}(\varepsilon^{2}) \cdot \mathbb{1}_{p},$$
(B.2)

where $\varepsilon \mathfrak{V} = \int_{t-n\varepsilon}^{t} \left(\nu(\mu/\varepsilon) - \mathbb{V}(\mu/\varepsilon) \right) \cdot S(\mu/\varepsilon) d\mu$, in which the norm of \mathfrak{V} is independent of ε . $\mathfrak{S}(\cdot)$ is the primitive of S with zero mean, and \mathbb{V} is the primitive of ν , that is

$$\mathbb{S}(\frac{t}{\varepsilon}) = \frac{1}{n} \int_{\frac{t}{\varepsilon} - n}^{\frac{t}{\varepsilon}} \mu S(\mu) \mathrm{d}\mu$$

The last equation is obtained by

$$\begin{split} &\frac{1}{n\varepsilon^2}\int_{t-n\varepsilon}^t -\varepsilon^2 \dot{\bar{y}}_v(\mu) \mathbb{S}(\frac{\mu}{\varepsilon}) S(\frac{\mu}{\varepsilon}) \mathrm{d}\mu \\ &= -\frac{\varepsilon^2}{2} \dot{\bar{y}}_v \bigg(\mathbb{S}^2(\frac{t}{\varepsilon}) - \mathbb{S}^2(\frac{t-n\varepsilon}{\varepsilon}) \bigg) + \mathcal{O}(\varepsilon^2) \cdot \mathbb{1}_p \\ &= \mathcal{O}(\varepsilon^2) \cdot \mathbb{1}_p. \end{split}$$

Define $\mathfrak{p} = 1/(n\varepsilon) \int_{t-n\varepsilon}^{t} S^2(\mu/\varepsilon) d\mu > 0$, which is independent of ε and t due to the periodic property of S. Therefore, the accuracy of the estimator is

$$\widehat{y}_v(t) = y_v + \varepsilon \mathfrak{p}^{-1} \cdot \mathfrak{V}(t) + \mathcal{O}(\varepsilon^2) \cdot \mathbb{1}_p.$$

For a given n, \mathfrak{V} is bounded in the form of $\omega(x, t)$. In this design, the periodic term $\varepsilon \kappa(x, \frac{t}{\varepsilon})$ equals to zero.

Appendix C. Proof of Proposition 4

For the asymptotic case, according to the converse Lyapunov theorem (Theorem 4.16 in [16]), there is a smooth, positive definite function $V(|\chi|)$ that satisfies the following inequalities,

$$\begin{aligned} \alpha_1(|\underline{\chi}|) &\leq V(t,\underline{\chi}) \leq \alpha_2(|\underline{\chi}|) \\ \alpha_3(|\underline{\chi}|) \geq \nabla_t V + \nabla_{\underline{\chi}} V^\top \mathbf{F}(\underline{\mathbf{x}},\underline{\mathbf{x}}_c), \end{aligned}$$

where α_i (i = 1, ..., 3) are class \mathcal{K} functions. For $\underline{\chi} \in \mathcal{D}$ with any compact set \mathcal{D} , there exists a class \mathcal{K} function such that

 $|\nabla_{\underline{\chi}} V(t,\underline{\chi})| \le \alpha_4(|\underline{\chi}|).$

For $\bar{\chi} \in \mathcal{D}$ and a given ε , there always exists $\varepsilon^{(3)}$ such that $\varepsilon |\Delta| \leq \varepsilon^{(3)}$. Define a mapping $r : \varepsilon \mapsto \mathbb{R}_+$ satisfying $\varepsilon^{(3)} < \alpha_3(\alpha_2^{-1}(\alpha_1(r))) \cdot \alpha_4^{-1}(r)$. In terms of Lemma 9.3 in [16] the solution $\bar{\chi}$ of the averaged system satisfies that, for some class \mathcal{KL} function \mathfrak{B} , there exist a time T such that

$$|\bar{\chi}(t)| \le \mathfrak{B}(|\bar{\chi}(0)|, t - t_0), \quad \forall t \in [0, T)$$

and

$$|\bar{\chi}(t)| \le \alpha_1^{-1} \left(\alpha_2 \left(\alpha_3^{-1} \left(\varepsilon^{(3)} \alpha_4(r(\varepsilon)) \right) \right) \right) := \mathfrak{D}(\varepsilon), \quad \forall t \ge T,$$

where the function $\mathfrak{D}(\cdot)$ is class \mathcal{K} .

The behaviour analysis of the actual system follows the one of exponential case, completing the proof.